The purpose of the weekly *Influenza Watch* is to summarize current influenza surveillance in the City of Cleveland. *Please note that reported weekly data are preliminary and may change due to delayed submissions and additional laboratory results*.

### **Report Contents**

Page 1: Overview & Summary

Page 2: Virus Characteristics

Page 3-4: Trend Graphs

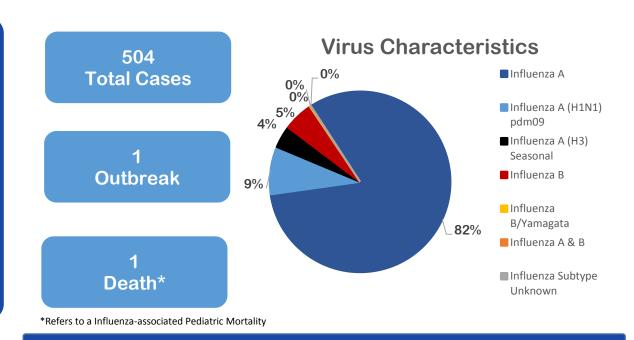
Page 5: Reporting Information

# Current Week

### Current Week (ending 04/06/2019)

- 25 new influenza diagnoses reported this week
- Influenza-like-illness (ILI) among emergency department visits: Elevated
- 0 influenza-associated pediatric mortality reported this week
- 40% of influenza hospitalizations are male, 60% female.

# Surrent Season Summary



revious

### Previous Week (ending 03/30/2019)

- 37 new influenza diagnoses reported this week
- Influenza-like-illness (ILI) among emergency department visits: Elevated
- 0 influenza-associated pediatric mortality reported this week
- 45% of influenza hospitalizations are male, 55% female.

# Influenza Activity in Ohio and City of Cleveland

Influenza activity was classified as "widespread" throughout Ohio during Week 14 (ending 04/06/2019). Through Week 14 of this influenza season, Ohio Department of Health (ODH) reported four (4) pediatric influenza-associated mortalities among patients under age 18 years. Public health surveillance data sources indicate low intensity for influenza-like illness (ILI) in outpatient settings reported by Ohio's sentinel providers. Ohio Department of Health has reported an additional 579 influenza-associated hospitalizations this week, bringing the season (2018-2019) total to 9090 influenza-associated hospitalizations. State, Regional and National data is provided by the Ohio Department of Health, ODH Influenza Activity Summary MMWR 14.

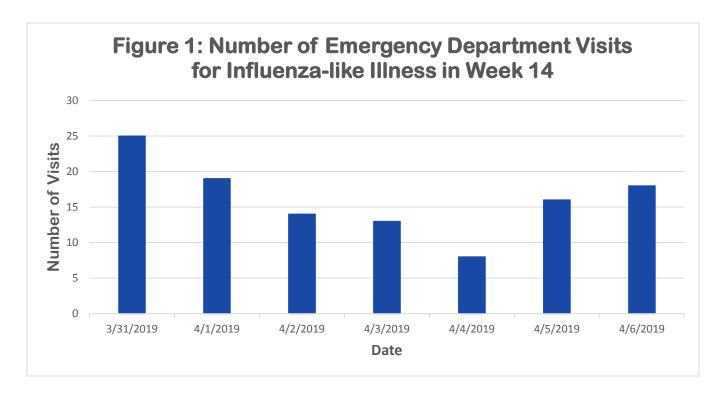
In the City of Cleveland activity decreased from Week 13 (ending 03/30/2019). More than one peak of activity may be seen during influenza season, so any City resident over 6 months of age who has not been vaccinated this season should get the shot now to protect themselves from influenza.

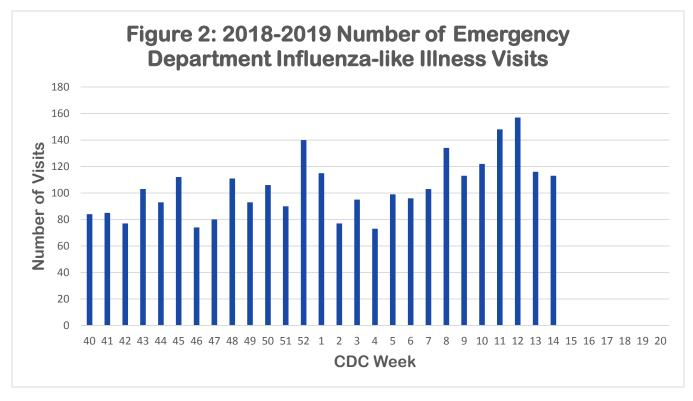
Influenza Detections Reported, 2018-2019*							
Positive Test Type/Subtype	Week 14	Total To-Date					
Influenza A†	22	413					
Influenza A (H1N1) Pandemic 2009	2	43					
Influenza A (H3) Seasonal	1	20					
Influenza B†	0	27					
Influenza B/Victoria	0	0					
Influenza B/Yamagata	0	1					
Influenza A/B†	0	0					
Influenza Subtype Unknown	0	0					
Total	25	504					

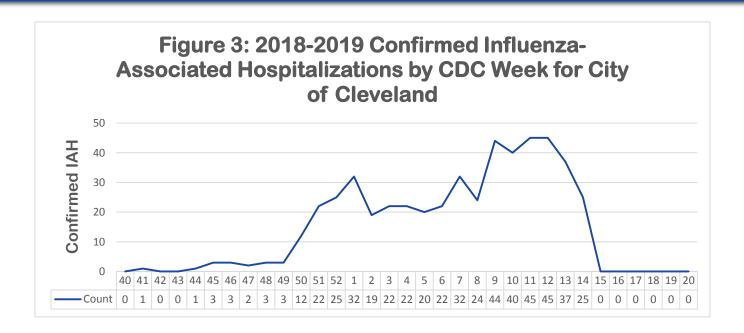
<sup>\*</sup>Data from CDC Week 40 to Week 15.

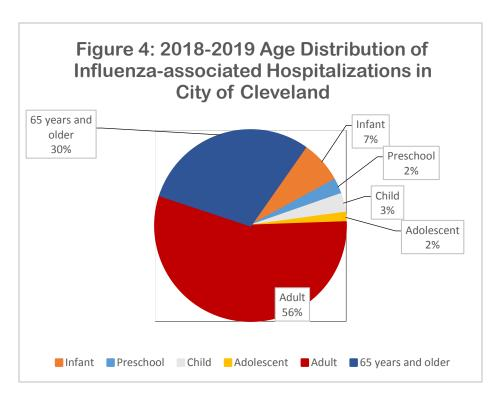
Note: Totals may change due to further laboratory findings

<sup>†</sup>No further characterization performed.









Infant: 0-2 years old Preschool: 3-5 years old Child: 6-12 years old Adolescent: 13-17 years old

Adult: 18-64 years old 65 years and older

Infant	Preschool	Child	Adolescent	Adult	65 years and older
37	13	16	8	280	149

## Influenza Reporting in the City of Cleveland

Local providers are encouraged to report laboratory positive influenza detections to Katie Romig, Chief Epidemiologist by FAX 216-664-6159. Please fax a <u>Case Report Form</u> and/or a printed laboratory result, and indicate if the patient was admitted to the hospital, and/or is a resident of a congregate living facility.

For questions regarding the influenza watch summary please call Katie Romig at 216-420-7743 or email to: <a href="mailto:kromig@city.cleveland.oh.us">kromig@city.cleveland.oh.us</a>

### Resources

Ohio Department of Health Influenza
City of Cleveland Department of Public Health Flu Reports
Center for Disease Control and Prevention Influenza Surveillance Weekly Report

Source/Reference: San Diego County Influenza Watch